

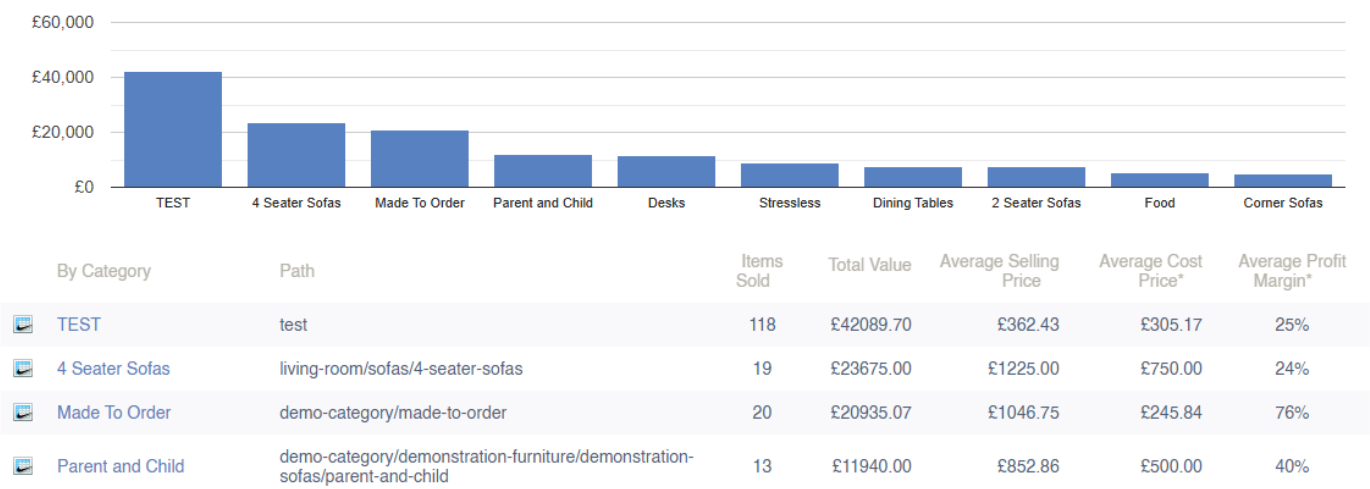
Sales by Category

This report will show a breakdown of company-wide sales within a given period; the value of sales will be split by Category. This list is based on the categories you have set up in the [Catalogue](#).

Sales By Category

Source: All Device: All Store: ALL Store user: ALL Brand: ALL Collection: ALL
Supplier: ALL Specify dates from: 13/11/2023 to: 13/11/2024 Update Reset

Download report as CSV View matching products View matching customers **Note:** This report includes discounts and excludes postage.



Filters


This report may be filtered by:


- Source
- Device
- Store
- Store User
- Brand
- Collection
- Supplier
- Date Range

Key to icons

= view sales from this Category in the [Sales by Brand](#) report (matching any other filters applied)

= download report

 = view matching products (products sold within this date range and matching any other filters applied)

 = view matching customers (customers who completed a purchase within this date range and matching any other filters applied)

For more information on margin calculation, click [here](#)

FAQs

FAQs for Sales Reports may be viewed [here](#).

Revision #6

Created 13 November 2024 12:43:06 by Mike

Updated 26 February 2025 16:18:03 by Mike